# **Insulating wall-mounting** enclosures

Specific accessories

# Locking system



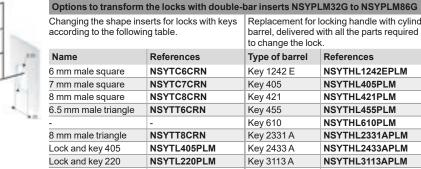
#### **Characteristics**

#### Locks and inserts for enclosures NSYPLM32G to NSYPLM86G

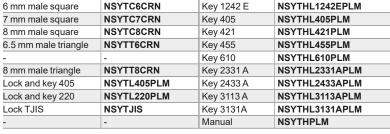
- The ABS/PC 310 x 215 mm enclosure is supplied with a lock with a double-bar insert as standard.
   The 308 x 255 mm enclosure is supplied with two locks with a double-bar insert as standard.
- The polyester enclosures from 430 to 847 mm high are delivered as standard with:
- □ 2 locks with double-bar insert, ref. NSYCDBPLM,
- □ or a 3-point closure with handle and lock with key 1242 E (enclosures NSYPLM • VG).
- Double-bar insert ref. NSYTDBCRN, is placed in a rectangular escutcheon.
- A plastic key, ref. **NSYDBP**, enabling the opening of the double-bar insert, is included in the standard supply. This key can be fixed to the double-bar system to remain on the enclosure and be used as a handle.

#### **Options**





#### Changing the shape inserts for locks with keys Replacement for locking handle with cylindrical according to the following table. barrel, delivered with all the parts required to change the lock. Name References Type of barrel **NSYTC6CRN** 6 mm male square Key 1242 E NSYTC7CRN Key 405 NSYTC8CRN Key 421 **NSYTT6CRN** Key 455



References



### Options to transform versions NSYPLM • • V, with retractable handle and 3-point closure

Transformation of the standard insert (barrel for key 1242E, ref. NSYTL1242EME) for other shape inserts or barrels according to the following table.

Name	References
5 mm double bar	NSYTDB5ME
6 mm male square	NSYTC6ME
7 mm male square	NSYTC7ME
8 mm male square	NSYTC8ME
6.5 mm male triangle	NSYTT6ME
8 mm male triangle	NSYTT8ME
Barrel and key 405	NSYTCL405ME
Reinforced key and barrel	NSYTLRME
JIS key and barrel	NSYTLJISME
Manual	NSYTMME

# Thalassa PLM

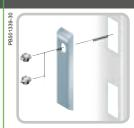
# **Insulating wall-mounting enclosures**

Specific accessories

# Locking system

## Locks and inserts for enclosures NSYPLM108/T

- Enclosures delivered as standard with 5 mm double-bar insert.
- Double-bar insert ref. NSYTDB5PL, placed in a long rectangular escutcheon, activates a 4-point closure system.



Options to transform the insert	
The standard insert can be replaced with other shape inserts, according to the following table.	
Name	References
Double-bar insert	NSYTDB5PL
6 mm male square	NSYTC6PL
7 mm male square	NSYTC7PL
8 mm male square	NSYTC8PL
6.5 mm male triangle	NSYTT6PL
7 mm male triangle	NSYTT7PL
8 mm male triangle	NSYTT8PL

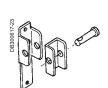


#### Options to transform for a retractable handle

The escutcheon and rosette assembly can be replaced with a lock with retractable handle equipped with inserts or barrels, according to the following table.

Name	References
5 mm double bar	NSYTEDB5PL
6 mm male square	NSYTEC6PL
7 mm male square	NSYTEC7PL
8 mm male square	NSYTEC8PL
6.5 mm male triangle	NSYTET6PL
7 mm male triangle	NSYTET7PL
8 mm male triangle	NSYTET8PL
Lock key 1242 E	NSYTEL1242EPL
Barrel and key 405	NSYTEL405PL
Reinforced key and barrel	NSYTERPL
JIS key and barrel	NSYTELJISPL
FAC key and barrel	NSYTELFACPL
Manual	NSYTEMPL







# Padlocking accessories

Padlocking system positioned around the rectangular escutcheon of the enclosures with a height of ≤ 847 mm to block access to the lock; for a Ø 9 mm padlock.

Padlocking system positioned around the long rectangular escutcheon of the enclosures ref.

NSYPLM108G/TG, to

block access to the lock; for Ø 9 mm padlock.

to block access to the retractable handle, for the versions NSYPLM••V or optionally for enclosures ref. NSYPLM108G/TG,

Padlocking system

References

NSYKPLM

NSYBCPL

for a Ø 9 mm padlock.

NSYBCME