SBLT-800 Lug-to-Tunnel Power Terminal – SBLT-800 (561146)

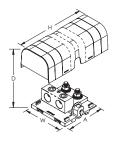


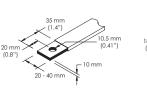


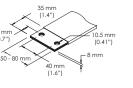


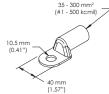


- Tinned copper block allows for copper or aluminum conductor connections
- Accessible studs and tunnels allow for easy connection of nVent ERIFLEX Flexibar and other conductors
- Design allows for visual inspection of conductor and confirmation of connection
- Voltage detection and measurement connection
- Adjustable transparent cover
- Modular snap-together blocks for building multi-pole power blocks
- Easily clips onto DIN rail or mounts to panel with screws
- SBLEC Power Terminals Fixing Accessory required for direct panel mount
- RoHS compliant
- Halogen free plastic housing excluding the blue protection cover











| Part Number | SBLT-800 |
|--|----------------------------------|
| Article Number | 561146 |
| Material | Copper Thermoplastic |
| Finish | Tinned |
| Max Current Rating, IEC | 1,250 A |
| Max Current Rating, UL/CSA | 760 A |
| Short Term Withstand Current (Icw) 1s | 57.6 kA |
| Peak Short Circuit Current (Ipk) | 75 kA |
| Short Circuit Current Rating (SCCR) | 100 kA |
| Max Working Voltage, IEC (Ui) | 1,000 VAC 1,500 VDC |
| Max Working Voltage, UL (Vin) | 1,000 VAC/DC |
| Number of Stud Connections | 2 |
| Stud Connection Conductor Width | (2) 20 – 40 mm (1) 50 – 80 mm |
| Stud Connection Compact Stranded Wire Size | (2) 35 – 300 mm² |
| Stud Connection Wire Size | (2) #1 - 500 kcmil |
| Number of Tunnel Connections | 2 |
| Tunnel Connection Compact Stranded Wire Size | (2) 95 – 240 mm² |
| Tunnel Connection Wire Size - Ferrule | (2) 50 – 185 mm² |



| Part Number | SBLT-800 |
|-----------------------------|---|
| Tunnel Connection Wire Size | (2) 3/0 – 500 kcmil |
| Depth (D) | 75 mm |
| Height (H) | 205.7 mm |
| Width (W) | 115 mm |
| А | 108 mm |
| Unit Weight | 1.09 kg |
| Certification Details | UL® 1059 |
| Flammability Rating | UL® 94V-1 |
| Complies With | IEC® 60947-7-1 |
| Certifications | CE, ERIFLEX SB CSA 70044370 cURus EAC 0234267 (Russian Federation) RoHS |
| Standard Packaging Quantity | 1 рс |
| UPC | 78285666128 |
| EAN-13 | 8711893059557 |

| Design Guideline for Distribution Blocks, Power Blocks and Power Terminals | | | | | | | | | | |
|---|-----|-----|-----|------|------|------|------|------|------|------|
| Derating according to Ambient* Temperature (°C) to maintain working temperature of 85°C | | | | | | | | | | |
| Ambient Temperature (°C) | 30° | 35° | 40° | 45° | 50° | 55° | 60° | 65° | 70° | 75° |
| Derating Coefficient (d) | 1 | 1 | 1 | 0.94 | 0.88 | 0.82 | 0.75 | 0.67 | 0.58 | 0.47 |
| *environment around the terminal blocks inside the enclosure | | | | | | | | | | |

Power terminal connections are interchangeable and can be used as line side or load side connections.

Blue protection cover is less than 7% of the overall product weight.

CSA, CSA-US and C-CSA-US are registered trademarks of Canadian Standards Association. IEC is a registered trademark of the International Electrotechnical Commission. UL, UR, cUL, cUR, cULus and cURus are registered certification marks of UL LLC.

WARNING

Nent products shall be installed and used only as indicated in nVent's product instruction sheets and training materials. Instruction sheets are available at www.erico.com and from your nVent customer service representative. Improper installation, misuse, misapplication or other failure to completely follow nVent 's instructions and warnings may cause product malfunction, property damage, serious bodily injury and death and/or void your warranty.

© 2019 nVent All rights reserved nVent, nVent CADDY, nVent ERICO, nVent ERIFLEX and nVent LENTON are owned by nVent or its global affiliates. All other trademarks are the property of their respective owners. nVent reserves the right to change specifications without prior notice.

