DATASHEET - FAZ-B63/3



Miniature circuit breaker (MCB), 63A, 3p, B-Char, AC

Powering Business Worldwide*

Part no. FAZ-B63/3 Catalog No. 278853 Alternate Catalog FAZ-B63/3

No.

EL-Nummer 0001695129

(Norway)

Similar to illustration

Delivery program

Delivery program			
Basic function			Miniature circuit-breakers
Number of poles			3 pole
Tripping characteristic			В
Application			Switchgear for industrial and advanced commercial applications
Rated current	In	Α	63
Rated switching capacity acc. to IEC/EN 60947-2	I _{cu}	kA	15
Product range			FAZ

Technical data

_		
	antrina	
ы	ectrical	

Standards			IEC/EN 60947-2 IEC/EN 60898
Rated operational voltage	U _e	V	
	U _e	V AC	240/415
		V DC	60 (per pole)
Rated voltage according to UL	Un	V AC	480Y/277
Rated switching capacity acc. to IEC/EN 60947-2	I _{cu}	kA	15
Breaking capacity according to UL		kA	5 (UL1077)
Operational switching capacity		kA	7.5
Characteristic			B, C, D, K, S, Z
Max. back-up fuse		A gL/gG	125
Selectivity Class			3
lifespan			
Lifespan	Operations		> 10000
Direction of incoming supply			as required
Mechanical			
Standard front dimension		mm	45
Enclosure height		mm	80
Mounting width per pole		mm	17.5
Mounting			IEC/EN 60715 top-hat rail
Degree of Protection			IP20, IP40 (when fitted)
Terminals top and bottom			Twin-purpose terminals
Terminal protection			Finger and back-of-hand proof to BGV A2
Terminal capacities		mm^2	
		mm^2	1 x 25
		mm ²	2 x 10
Thickness of busbar material		mm	0.8 2
Mounting position			As required

Design verification as per IEC/EN 61439

Technical data for design verification			
Rated operational current for specified heat dissipation	In	Α	63

Heat dissipation per pole, current-dependent	P_{vid}	W	0
Equipment heat dissipation, current-dependent	P _{vid}	W	17.2
Static heat dissipation, non-current-dependent	P _{vs}	W	0
Heat dissipation capacity	P _{diss}	W	0
Operating ambient temperature min.		°C	-40
Operating ambient temperature max.		°C	75
			linear, per +1 °C, results in a 0.5% reduction of current carrying capacity
EC/EN 61439 design verification			
10.2 Strength of materials and parts			
10.2.2 Corrosion resistance			Meets the product standard's requirements.
10.2.3.1 Verification of thermal stability of enclosures			Meets the product standard's requirements.
10.2.3.2 Verification of resistance of insulating materials to normal heat			Meets the product standard's requirements.
10.2.3.3 Verification of resistance of insulating materials to abnormal heat and fire due to internal electric effects $$			Meets the product standard's requirements.
10.2.4 Resistance to ultra-violet (UV) radiation			Meets the product standard's requirements.
10.2.5 Lifting			Does not apply, since the entire switchgear needs to be evaluated.
10.2.6 Mechanical impact			Does not apply, since the entire switchgear needs to be evaluated.
10.2.7 Inscriptions			Meets the product standard's requirements.
10.3 Degree of protection of ASSEMBLIES			Does not apply, since the entire switchgear needs to be evaluated.
10.4 Clearances and creepage distances			Meets the product standard's requirements.
10.5 Protection against electric shock			Does not apply, since the entire switchgear needs to be evaluated.
10.6 Incorporation of switching devices and components			Does not apply, since the entire switchgear needs to be evaluated.
10.7 Internal electrical circuits and connections			Is the panel builder's responsibility.
10.8 Connections for external conductors			Is the panel builder's responsibility.
10.9 Insulation properties			
10.9.2 Power-frequency electric strength			Is the panel builder's responsibility.
10.9.3 Impulse withstand voltage			Is the panel builder's responsibility.
10.9.4 Testing of enclosures made of insulating material			Is the panel builder's responsibility.
10.10 Temperature rise			The panel builder is responsible for the temperature rise calculation. Eaton will provide heat dissipation data for the devices.
10.11 Short-circuit rating			Is the panel builder's responsibility. The specifications for the switchgear must be observed.
10.12 Electromagnetic compatibility			Is the panel builder's responsibility. The specifications for the switchgear must be observed.
10.13 Mechanical function			The device meets the requirements, provided the information in the instruction leaflet (IL) is observed.

Technical data ETIM 7.0

Circuit breakers and fuses (EG000020) / Miniature circuit breaker (MCB) (EC000042)

Electric engineering, automation, process control engineering / Electrical installation, device / Miniature circuit breaker system (MCB) / Miniature circuit breaker (MCB) (eci@ss10.0.1-27-14-19-01 [AAB905014])

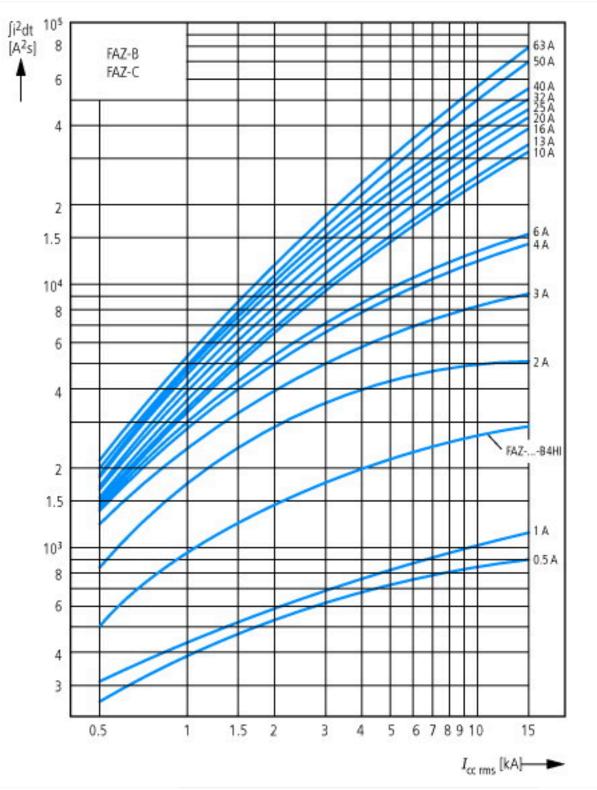
(ecl@ss10.0.1-27-14-19-01 [AAB905014])	o, ao 1.00 /ata. o o	5.5. 5.5. 5.5. 5.5. 5.5. 5.5. 5.5. 5.5
Release characteristic		В
Number of poles (total)		3
Number of protected poles		3
Rated current	Α	63
Rated voltage	V	400
Rated insulation voltage Ui	V	440
Rated impulse withstand voltage Uimp	kV	4
Rated short-circuit breaking capacity Icn EN 60898 at 230 V	kA	10
Rated short-circuit breaking capacity Icn EN 60898 at 400 V	kA	10
Rated short-circuit breaking capacity Icu IEC 60947-2 at 230 V	kA	15
Rated short-circuit breaking capacity Icu IEC 60947-2 at 400 V	kA	15
Voltage type		AC
Frequency	Hz	50 - 60
Current limiting class		3
Suitable for flush-mounted installation		No
Concurrently switching N-neutral		No

Over voltage category		3
Pollution degree		2
Additional equipment possible		Yes
Width in number of modular spacings		3
Built-in depth	mm	70.5
Degree of protection (IP)		IP20
Ambient temperature during operating	°C	-25 - 75
Connectable conductor cross section multi-wired	mm²	1 - 25
Connectable conductor cross section solid-core	mm²	1 - 25

Approvals

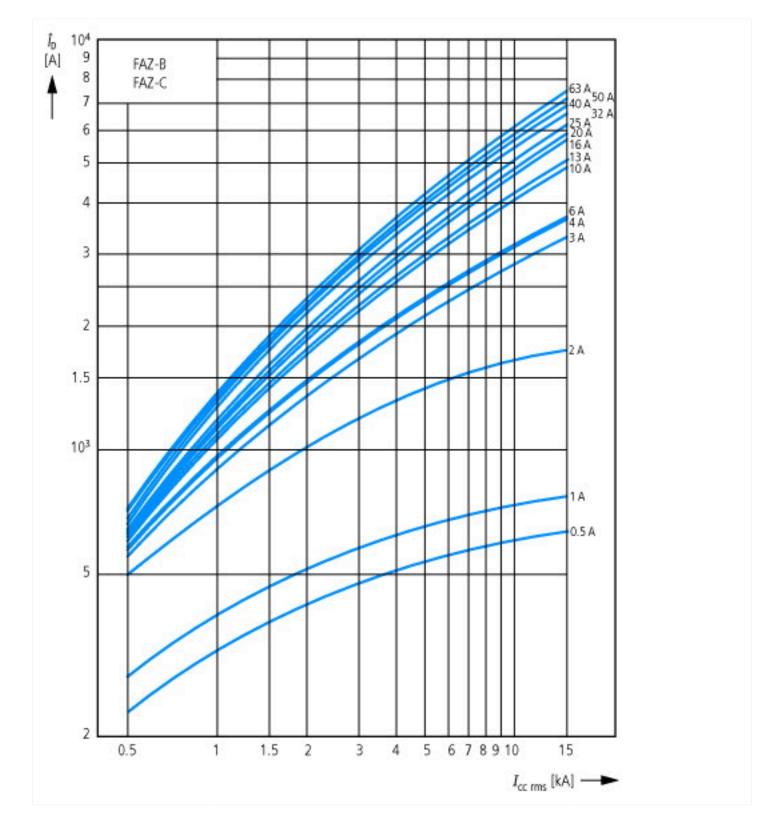
UL File No. E177451 UL Category Control No. CSA File No. CSA File No. CSA Class No. North America Certification UL recognized, CSA certified Conditions of Acceptability Suitable for Current Limiting Circuit-Breaker Max. Voltage Rating E177451 E177451 E177451 EVNUZ, QVNU8 204453 3215-30 UL recognized, CSA certified Supplementary Protector only Branch Circuits; not as BCPD 480Y/277 VAC	• •	
UL Category Control No. CSA File No. CSA Class No. North America Certification Conditions of Acceptability Suitable for Current Limiting Circuit-Breaker Max. Voltage Rating QVNU2, QVNU8 204453 3215-30 UL recognized, CSA certified Supplementary Protector only Branch Circuits; not as BCPD No 480Y/277 VAC	Product Standards	IEC/EN 60947-2; IEC/EN 60898; UL 1077; CSA-C22.2 No. 235; CE marking
CSA File No. CSA File No. 204453 CSA Class No. 3215-30 North America Certification UL recognized, CSA certified Conditions of Acceptability Suitable for Current Limiting Circuit-Breaker Max. Voltage Rating 204453 3215-30 UL recognized, CSA certified Supplementary Protector only Branch Circuits; not as BCPD 480Y/277 VAC	UL File No.	E177451
CSA Class No. North America Certification UL recognized, CSA certified Conditions of Acceptability Supplementary Protector only Suitable for Current Limiting Circuit-Breaker Max. Voltage Rating 3215-30 UL recognized, CSA certified Supplementary Protector only Branch Circuits; not as BCPD No 480Y/277 VAC	UL Category Control No.	QVNU2, QVNU8
North America Certification UL recognized, CSA certified Conditions of Acceptability Suitable for Branch Circuits; not as BCPD Current Limiting Circuit-Breaker No Max. Voltage Rating 480Y/277 VAC	CSA File No.	204453
Conditions of Acceptability Suitable for Branch Circuits; not as BCPD Current Limiting Circuit-Breaker No Max. Voltage Rating 480Y/277 VAC	CSA Class No.	3215-30
Suitable for Branch Circuits; not as BCPD Current Limiting Circuit-Breaker No Max. Voltage Rating 480Y/277 VAC	North America Certification	UL recognized, CSA certified
Current Limiting Circuit-Breaker No Max. Voltage Rating 480Y/277 VAC	Conditions of Acceptability	Supplementary Protector only
Max. Voltage Rating 480Y/277 VAC	Suitable for	Branch Circuits; not as BCPD
	Current Limiting Circuit-Breaker	No
Degree of Protection IEC: IP20; UL/CSA Type: -	Max. Voltage Rating	480Y/277 VAC
	Degree of Protection	IEC: IP20; UL/CSA Type: -

Characteristics



Let-through energy I²t According to IEC/EN 60898



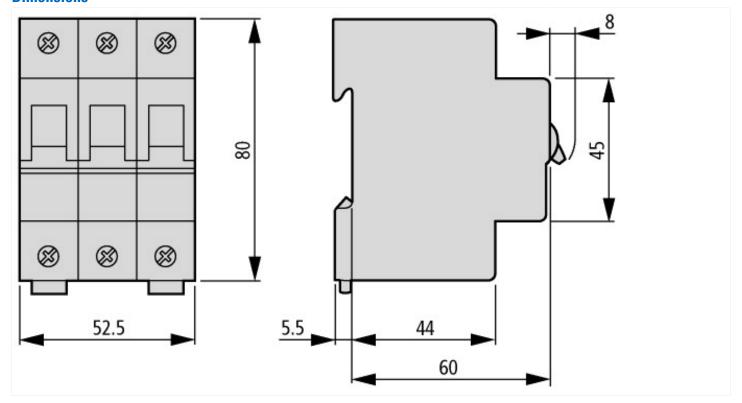






Tripping characteristic at 30 °C: B, C, D to IEC/EN 60898

Dimensions



Additional product information (links)

AWA1220-1755 Circiut-breaker

AWA1220-1755 Circiut-breaker

ftp://ftp.moeller.net/DOCUMENTATION/AWA_INSTRUCTIONS/17550701.pdf