



## VARIABLE SPEED DRIVE, VLB3 TYPE, THREE-PHASE SUPPLY 400-480VAC 50/60HZ. EMC SUPPRESSOR BUILT-IN CAT. C1, 0.75KW



Product designation			Variable speed drives
Product type designation			VLB3
General characteristics			VLD3
Rated power supply voltage			Three phase 400480VAC 50/60Hz
Rated output voltage		VAC	Three-phase 0 480VAC 0-599Hz
Rated output current		Α	2.4 (heavy load)
Rated output power		kW	0.75 (Heavy load)
Rated output power		HP	1 (heavy load)
EMC filter			Built-in EMC suppressor cat. C1/C2
Communication port			Built-in RS485, Modbus RTU protocol
Technical features			
Input type			Three phase
Rated mains voltage		VAC	400480
Operating mains voltage range		VAC	340528
Rated mains frequency		Hz	50/60
Operating mains frequency range		Hz	4565
Rated mains current without mains choke			3.3
Rated mains current with mains choke			2.6
Output type			three-phase
Output voltage range		VAC	0480
Output frequency range		Hz	0599
Current overload		%/s	150% for 60s; 200% for 3s
Apparent output power			1.6 (heavy load)
Power loss			4kHz: 32W (heavy load)
Brake chopper			Yes
Switching frequency			216kHz
Max motor cable length			
Shielded			
	Without EMC category	m	50m / 100m (40°C max, switching frequency 4kHz max)
	Category C1	m	3
	Category C2	m	20
	Category C2	111	20

Category C3

20

m





## VARIABLE SPEED DRIVE, VLB3 TYPE, THREE-PHASE SUPPLY 400-480VAC 50/60HZ. EMC SUPPRESSOR BUILT-IN CAT. C1, 0.75KW

Unshielded			
	Without EMC category	m	100m / 150m (40°C max, switching frequency 4kHz max)
Functions			\ //C L'
Motor control modes			V/f linear, quadratic torque, sensorless vector control, ECO mode, servo control with encoder feedback, multipoint V/f curve, V/f closed loop control with encoder feedback, torque setpoint, sensorless control for synchronous motors up to 22kW
Speed reference signals			External potentiometer 010kΩ Voltage signals: 0 10VDC or -10 +10VDC Current signals: 0/4 20mA Buttons on front keyboard Door-mount installation kit 15 preset speeds via digital inputs Motor potentiometer Fieldbus
3-wire control			Yes
S-shape curves			Yes
Slip compensation			Yes
Flying restart			Yes
Access to DC bus			Yes
DC braking			Yes
DC injection at start			Yes
PID control			Yes, with sleep and rinse function
Sequencer (programmable frequency/time cycles)			Yes
Preset speeds			Yes
Motorpotentiometer			Yes
Different parameter configuration sets			Yes
Parameters changeover function			Yes
Favorite parameters menu			Yes





**ENERGY AND AUTOMATION** 

VARIABLE SPEED DRIVE, VLB3 TYPE, THREE-PHASE SUPPLY 400-480VAC 50/60HZ. EMC SUPPRESSOR BUILT-IN CAT. C1, 0.75KW

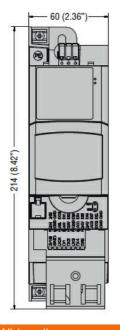
Autotuning			No
Safe torque Off (STO) safety function			Optional
PTC probe input			Yes
Protections			Overcurrent Output short circuit and earth/ground leakage Overvoltage Undervoltage
			Phase loss Motor heat overload (i2t) Overspeed Speed reverse
Special funct.			Multi-pump PID control (1 main pump frequency regulated + 2 auxiliary pumps activated in direct mode in case of necessity)
Input and Output		0	_
Number of digital input		n°	Salastable DND
Digital input type			Selectable PNP or NPN logic
Number of digital output		n°	2
Digital output arrangement			1 relay output with changeover contact (C/O- SPDT) + 1 digital output
Output contacts ratings			Relay output: 3A 250VAC Digital output: 100mA max 30VDC
Number of analog input		n°	2
Analog input type			Configurable 0/210VDC, -10+10VDC, 05VDC, 0/4 20mA
Number of analog output		n°	1
Analog output type			configurable as 010VDC, 0 5VDC, 2 10VDC, 0/4 20mA
Ambient conditions Temporature			
Temperature  Operating temperature			
Operating temperature	min max	°C	-10 +55

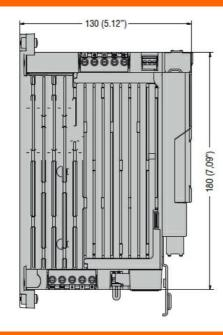




VARIABLE SPEED DRIVE, VLB3 TYPE, THREE-PHASE SUPPLY 400-480VAC 50/60HZ. EMC SUPPRESSOR BUILT-IN CAT. C1, 0.75KW

	Current derating		switching frequency 2 or 4kHz: 2.5%/°C over 45°C switching frequency 8 or 16kHz: 2.5%/°C over 40°C
Storage temperature			
	min	°C	-25
	max	°C	+60
Relative humidity		%	595% (with no condensing)
Max altitude		m	4000m (over 1000m derate the rated current by 5%/1000m)
Maximum Pollution degree			2
Overvoltage category			III up to 2000m altitude (II above 2000m)
Housing			
Installation position			Vertical
IP degree of protection			IP20
Dimensions (W x H x D)		mm	60 x 214 x 130
Weight		Kg	1.1
Dimensions			

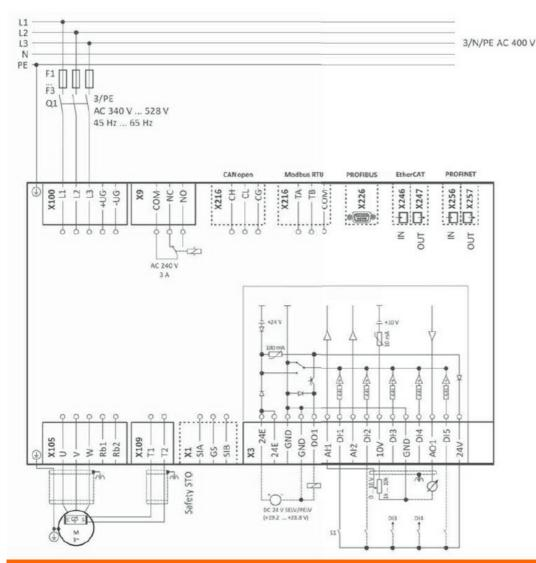




## Wiring diagrams

**ENERGY AND AUTOMATION** 

VARIABLE SPEED DRIVE, VLB3 TYPE, THREE-PHASE SUPPLY 400-480VAC 50/60HZ. EMC SUPPRESSOR BUILT-IN CAT. C1, 0.75KW



## Certifications and compliance

Compliance

CSA 22.2 n°274 EN 61800-5-1

UL61800-5-1

Certificates

CSA

cULus

EAC

RCM

ETIM classification

ETIM 8.0

EC001857 -Frequency converter =< 1 kV